What has changed in phlebology in the past 10 years





Albert-Adrien Ramelet

Dept. of Dermatology, Inselspital Bern, Switzerland

Disclosure of interest

None

I never had to choose a subject – my subject rather chose me.

Ernest Hemingway

- Anticoagulation
- Thrombolysis
- Thrombectomy
- Stents
- Deep vein reconstructive surgery
- Embolization
- ...



What's new in **Symptoms**

- What is rather true
 - So called venous symptoms
- What is rather wrong
 - Restless legs, Cramps
- What should be considered
 - Spine
 - Foot (Uhl, Phlebology 2013)
 - Ankles...





What's new in Varicose veins

• Esthetic problem only? NO!

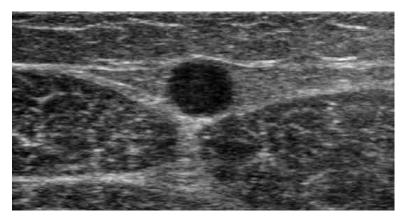
- 1. Quality of Life
- 2. A risk factor
 - Skin changes
 - Leg ulcer
 - Deep vein thrombosis


Muller-Buhl U et al. Vasa. 2012;41(5):360-5.

Duplex (> 10 years!)



G. Braque: Hespéris







G. Braque: Hymen

Duplex?

 Is "All-Comers" venous Duplex scan policy for patients with lower limb varicose veins justified?

 Even experienced surgeons cannot predict those who will require duplex scanning nor correctly identify DVR

Duplex?

Superficial and perforator vein reflux is the major cause of disease

Labropoulos N, Patel PJ, Tiongson JE, Pryor L, Leon LR Jr, Tassiopoulos AK. Vasc Endovascular Surg. 2007;41:33-40.

Endovenous procedures

- Thermic (radiofrequency, laser, steam)
- Chemical (foam and echosclerotherapy)
 - less pain

Health Econ Rev. 2013 Apr 3;3(1):9

- less time work off
- less costs
- patients under anticoagulation
- Material employed in the RCT is frequently obsolete when long term results are available!

Endovenous procedures

 Substitute treatments like the injection of cyano-acrylate glue close to the junction just need confirmation

> Proebstle, Communications, 2011, 2012 Min, Phlebology 2012 Chan, Eur J Vasc Endovasc Surg 2013 Lawson, Phlebology 2013

Saphenous sparing procedures

- Surgery is also progressing thanks to the new hemodynamic concepts derived from Muller's phlebectomy
- As such, ablating the varicose reservoir while conserving the saphenous vein becomes a valid option



Venous ulcer

• Drugs : debatable

Scallon, Cochrane 2013

- Compression
- Stifness index
- Non elastic bandage

Refractory ulcers

(> 3months compression)



Theodoric Borgognone Cyrurgia (fin XIIIe)

Venous ulcer

 The new dressings of leg ulcers represent a major advance, at least from a commercial perspective

EBM ?

Venous ulcer

 The new dressings of leg ulcers represent a major advance, at least from a commercial perspective

EBM ?

COCHRANE REVIEWS: LOCAL WOUND CARE

Alginate dressings for venous leg ulcers

Aloe vera for treating acute and chronic wounds

Antibiotics and antiseptics for venous leg ulcers

Autologous platelet-rich plasma for treating chronic wounds

Dressings for healing venous leg ulcers

Foam dressings for venous leg ulcers

Honey as a topical treatment for wounds

Topical agents or dressings for pain in venous leg ulcers

Topical silver for preventing wound infection

Topical silver for treating infected wounds

Venous ulcer – debridement!

- Sharp debridement is effective in stimulating healing of recalcitrant ulcers:
 - safe,
 - well tolerated
 - outpatient setting

Williams D. et al. Wound Rep Reg 2005 Blumberg SN et al. J Am Coll Surg 2012



Martorell ulcer

- Complete mechanical debridement of all necrotic tissues immediately followed by mesh skin grafting:
 - healing is very quick
 - pain will disappear quasi-instantly

Dagregorio G, Guillet G. JEADV 2006; 20:166



Venous ulcer – excision?

• Shaving (Schmeller W)

• **Excision** (Nachbur B, among others)



• Fasciectomy (En-bloc resection of the ulcer, including the crural fascia)

(Schmeller W, Obermayer A, Schwahn-Schreiber C, Hach W, among others)

Venous ulcer – ttt of reflux?

40 – 50% of venous ulcer = superficial venous insufficiency

- Does operative treatment help chronic venous ulcer healing?
- NO: Guest M. 2003; ESCHAR study: Barwell JR. 2004, Gohel MS. 2005
- **Yes**: Alden, 2013
- Faster healing and decreased ulcer recurrence

Venous ulcer – ttt of reflux?

Surgery and/or foam sclerotherapy:

Obliteration of insufficient veins/perforators around the ulcer reduce ulcer healing time AND recurrence!

Cabrera J et al. 2004 Stucker M et al. 2006 Darvall KA et al. 2009 Bush RG. 2010 Kahle B. 2010 O'Hare JL et al. 2009 Pang KH et al. 2010 Buettiker U et al. 2012 Kulkarni SR et al. 2012 Williamsson C et al. 2013



Venous ulcer – obsolete methods?

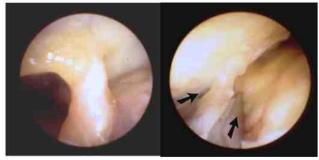
- Paratibial fasciotomy?
- Fasciotomy

Christenson JT et al. 2011

SEPS!

Kusagawa H et al. 2013 Nelzen, O et al. 2013 Van Gent et al. 2013 Gan S et al. 2013 Rueda CA, 2013






Take home message 1

If all you have is

 a hammer, everything looks I
 ike a nail

 Good results of surgery are the results of good surgery

Idem for sclerotherapy!





Take home message 2

 Obsolescence of new technologies may be more rapid than that of older ones





- C'est une étoile filante?
- Non, c'est le voisin du dessus qui jette son mégot..

Own experience

