
Call for excellence in the management of venous disease - role of European venous meetings and supranational societies

Bo Eklöf, MD, PhD Lund University, Sweden





No disclosures

VEITH symposium 2002

The largest vascular meeting in the US

- 7 papers on venous disease presented in one session late Friday afternoon
- The majority of delegates vanished for the pleasures in the Big Apple

VEITH symposium 2014

- 12 years later: 289 papers on venous disease
- Presented in 28 sessions
- Over three days
- Sometimes simultaneous sessions
- Progress?

Difficult to satisfy the need for education and update on the progress in venous disease. The venous part expanding at major vascular meetings in Europe

- Paris in January
- London in April
- Maastricht in May
- European Society for Vascular surgery in September

Phlebology has a strong tradition in Europe

- The national societies in most European countries are very active with annual scientific and educational meetings, e.g.
- France
- Germany
- Italy
- Spain

Several countries have formed alliances


- Benelux Society of Phlebology in 1957
- Scandinavian Venous Forum in 1963, celebrating its 50th anniversary two years ago
- RSM Venous Forum, UK in 1983
- Balkan Venous Forum in 2009, now with 13 member countries
- Baltic Venous Forum in 2009, now with 4 member countries
- Russian Venous Forum under development

European Venous Forum

- The Founding Fathers of EVF: Andrew Nicolaides and Michel Perrin 1999
- Stimulated by the success of AVF
- AVF founded by members of SVS and functions today as the venous arm of SVS
- EVF should develop a similar relationship with ESVS

Andrew Nicolaides and Anne Taft The SPIRIT of EVF

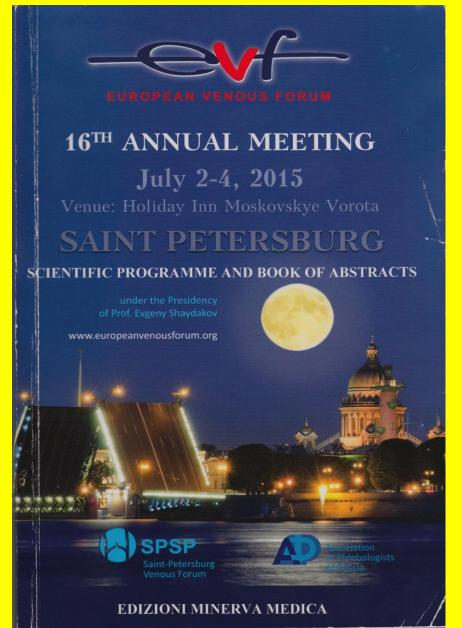




President Michel PERRIN

The meeting was attended by 168 physicians, the founding members

President Evgeny Shaydakov





16th meeting of EVF Saint Petersburg 2015

- >600 participants
- 32 scientific papers selected from >200 abstracts
- 6 didactic sessions
- International exchange of award winning papers from AVF, ACP and Japanese Society of Phlebology



Didactic sessions in EVF 2015

- Deep venous reconstruction
- From early venous symptoms to surgery
- Venous markers and their clinical use
- Compliance with compression stockings
- Russian phlebology
- Hot topics



EVF contributions in education


- EVF annual scientific meeting
- EVF Hands-on workshop (EVF HOW)
- EVF HOW interactive website
- EVF Venous Interactive Portfolio (VIP)
- EVF HOW Plus advanced training
- EVF guidelines: Management of CVD;
 Prevention and treatment of venous thromboembolism



EVF HOW

- EVF HOW started in 2010 as the educational arm of EVF
- 6th EVF HOW in Krakow, Poland 22-24 October, 2015
- 7th EVF HOW in Cyprus 27-29 October, 2016
- Limited to 100 participants
- 34 faculty experts from Europe and the US
- 40 lectures, 26 interactive case discussions, 2 live demonstrations on duplex scanning

Peter Neglén





EVF HOW

- Main emphasis on hands-on activities at 24 work stations where each participant will spend 30 min in groups of four at each station
- Interaction with one faculty member and one industry expert at each station
- In evaluation of the 6th EVF HOW in 2015 the delegates reported that > 90% would change their practice after the workshop







EVF HOW Plus

- Advanced courses where diagnostic and treatment modalities demonstrated at EVF HOW can be experienced in real practice
- From 2015 organized on
- * endovenous treatment of iliac vein obstruction
- * deep vein reconstructive surgery
- Initiators Oscar Maleti and Marzia Lugli, Modena



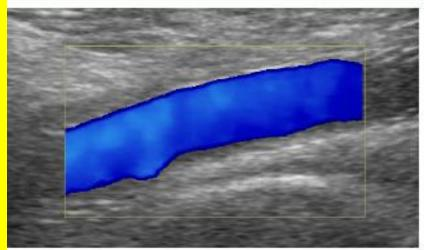
Stenting of the Femoro-Ilio-Caval Outflow

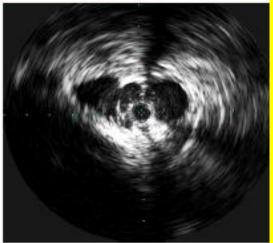
EVF HOW Plus Course Modena, Italy - 23-24 April, 2015

Course Directors: Oscar Maleti and Marzia Lugli

Vascular Surgery Unit Hesperia Hospital Modena, Italy www.chirurgiavascolaremodena.it www.dvrs-club.net
















Deep Valve Repair

EVF HOW Plus Course Modena, Italy - 4-5 May, 2015

Course Directors: Oscar Maleti and Marzia Lugli

Vascular Surgery Unit Hesperia Hospital Modena, Italy www.chirurgiavascolaremodena.it www.dvrs-club.net









EVF HOW Plus 2016

Endovenous stenting – Modena

Deep valve repair – Modena

Management venous leg ulcers – Vienna

 Duplex scanning in venous disease -Stockholm



European College of Phlebology (ECoP)

- Created 2012
- Leadership: Alun Davies, UK; Martin Neumann, the Netherlands; Eberhard Rabe, Germany; Cees Wittens, the Netherlands
- Primarily to stimulate optimal care for all patients in Europe suffering from venous disease



ECoP objectives

- Create guidelines for the best medical care for the venous patient in Europe
- Standardized education and training
- Develop a European curriculum for phlebology
- Leading to a Certificate of Phlebology
- Request recognition by European Union of Medical Specialists (EUMS)
- Apply for a multidisciplinary EUMS committee for phlebology



Future in Europe

- Build up guidelines, curriculum, education programs and certification processes in collaboration with ongoing efforts in Aus/NZ and the US – do not reinvent the wheel!
- Learn from established German and French experience regarding education programs
- Hopefully create a fruitful collaboration between EVF, ESVS, ECoP and the newly formed Multidisciplinary Joint Committee (MJC) of the UEMS for phlebology under JJ Guex presidency



7th EVF HOW HANDS-ON WORKSHOP on VENOUS DISEASE

Limassol, Cyprus 27 - 29 October 2016

Save the date!

Participants are limited to 100 - first come first serve

THE MOST COMPREHENSIVE WORKSHOP ON VENOUS DISEASE IN EUROPE

For further details contact:

Anne Taft

Tel/Fax: +44 (0)20 8575 7044

e-mail: admin@europeanvenousforum.org

Directors

Bo Eklöf

Peter Neglén

Andrew Nicolaides

www.evfvip.com